

Texas Instruments

PMP4320A Test Report

China Power Reference Design

<u>REVA</u>

03/03/2014

1 General

1.1 PURPOSE

Provide the detailed data for evaluating and verifying the PMP4320A.

The PMP4320A is a single output DC-DC converter with standard half-brick outline and full digital controlling configuration (UCD3138). It could deliver 50A output current with 12V output voltage. The converter could provide high efficiency and good performance, which makes it an ideal choice for bus converter. For testing applications, a heat sink and sufficient airflow cooling is required.

1.2 REFERENCE DOCUMENTATION


Schematics: PMP4320A_SCH_Final.pdf PCB Layout: PMP4320A_PCB_Final.pdf

1.3 TEST EQUIPMENTS

Multi-meter: Fluke 187 DC Source: LAMBDA E-Load: Chroma 6314A Ambient Temperature at 25DegC

1.3 TEST Setup Photos

Top side of the PMP4320A



Input Ripple & Output Ripple & Noise Test Configuration



Testing Setup Photos

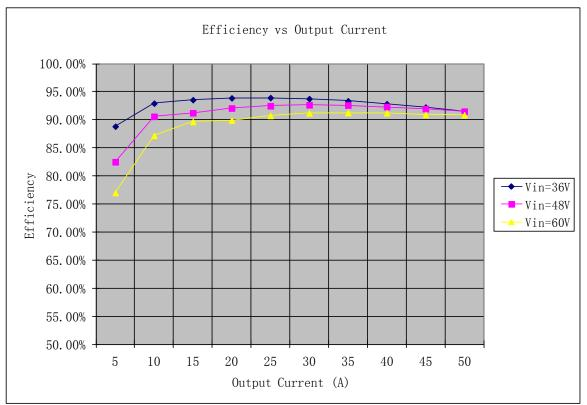


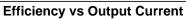
2 INPUT & OUTPUT CHARACTERISTICS

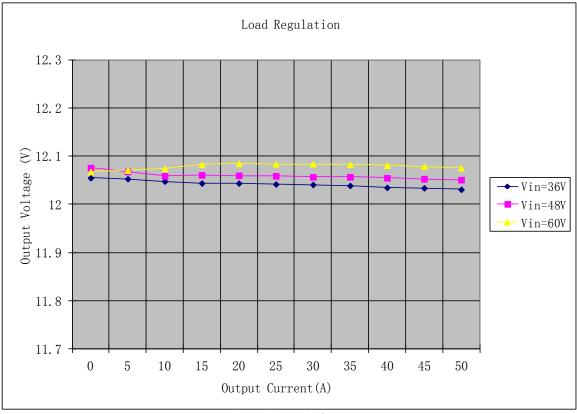
2.1	Efficiency	&	Regulation

36V Input					
Vin (V)	lin (A)	Vout (V)	lout (A)	Eff. (%)	Pass/Fail
36.525	0.21	12.055	0	0.00%	
36.473	1.86	12.053	5	88.83%	
36.412	3.56	12.048	10	92.94%	
36.363	5.31	12.044	15	93.56%	
36.342	7.06	12.044	20	93.88%	
36.294	8.83	12.042	25	93.94%	
36.245	10.63	12.041	30	93.76%	
36.192	12.47	12.039	35	93.36%	
36.08	14.37	12.035	40	92.85%	
36.037	16.29	12.034	45	92.25%	
35.994	18.26	12.031	50	91.53%	

48V Input					
Vin (V)	lin (A)	Vout (V)	lout (A)	Eff. (%)	Pass/Fail
48.469	0.26	12.076	0	0.00%	
48.435	1.51	12.068	5	82.50%	
48.401	2.75	12.059	10	90.60%	
48.366	4.1	12.061	15	91.23%	
48.33	5.42	12.06	20	92.08%	
48.294	6.75	12.059	25	92.48%	
48.257	8.09	12.057	30	92.65%	
48.22	9.45	12.057	35	92.61%	
48.182	10.84	12.055	40	92.32%	
48.143	12.25	12.053	45	91.97%	
48.096	13.69	12.051	50	91.51%	
60V Input	•	•	•	•	•
Vin (V)	lin (A)	Vout (V)	lout (A)	Eff. (%)	Pass/Fail
60.78	0.3	12.068	0	0.00%	
60.75	1.29	12.071	5	77.02%	
60.72	2.28	12.074	10	87.21%	
60.69	3.33	12.083	15	89.68%	
60.66	4.43	12.085	20	89.94%	
60.63	5.49	12.084	25	90.76%	
60.59	6.56	12.084	30	91.21%	
60.56	7.65	12.083	35	91.28%	
60.53	8.75	12.081	40	91.24%	
60.56	9.87	12.079	45	90.94%	
60.46	10.99	12.076	50	90.87%	

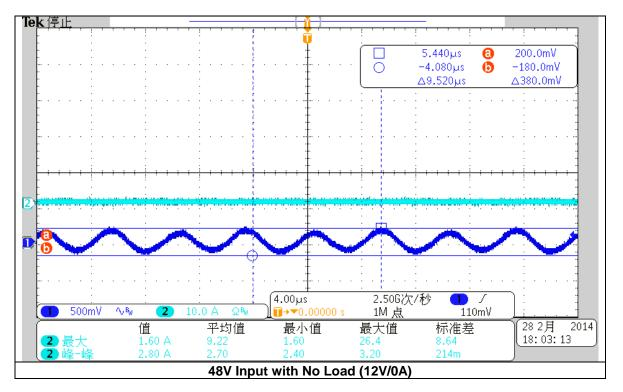


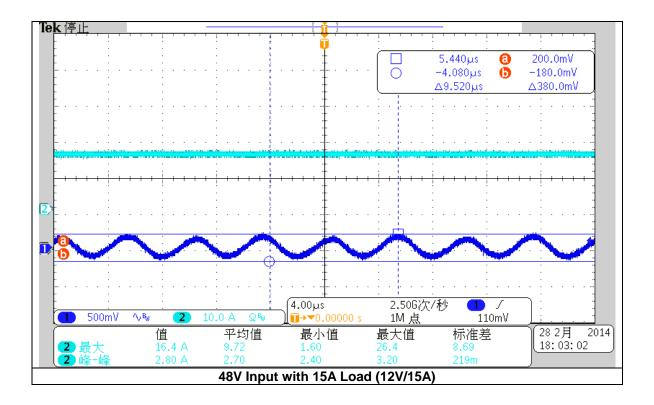


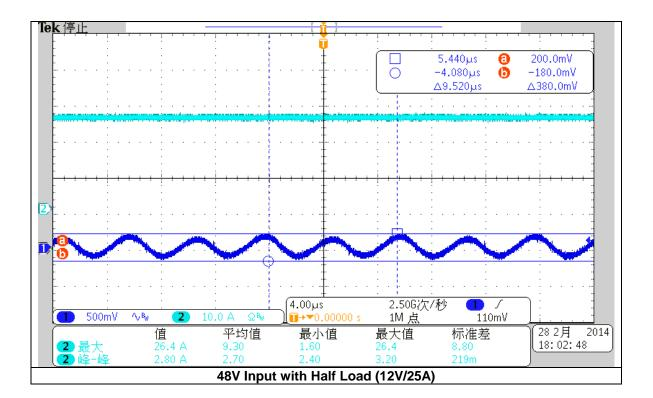


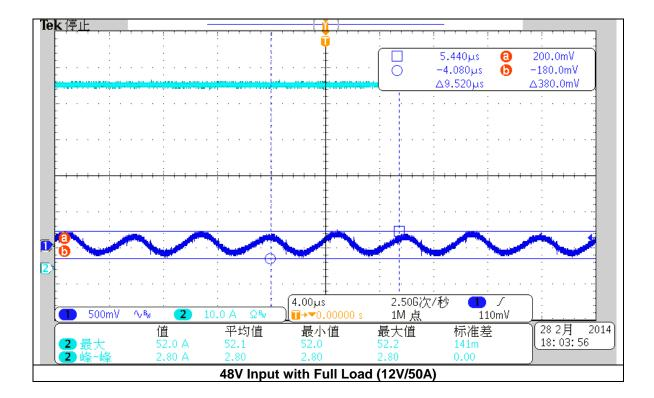
Load Regulation

2.2 Ripple & Noise

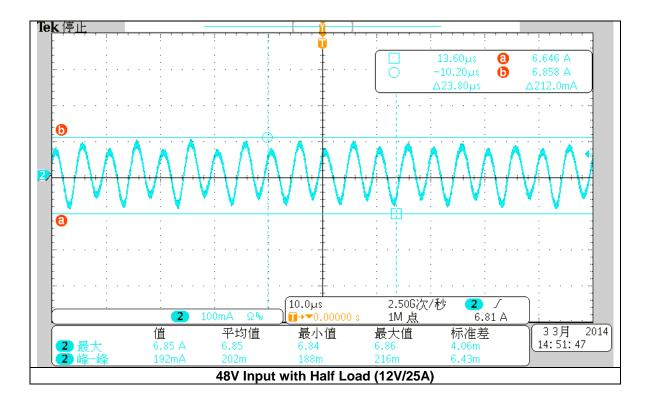


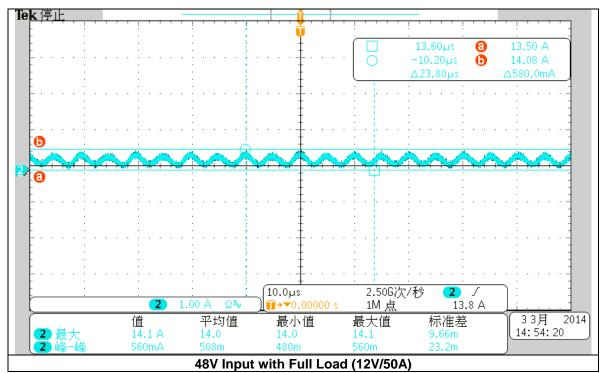






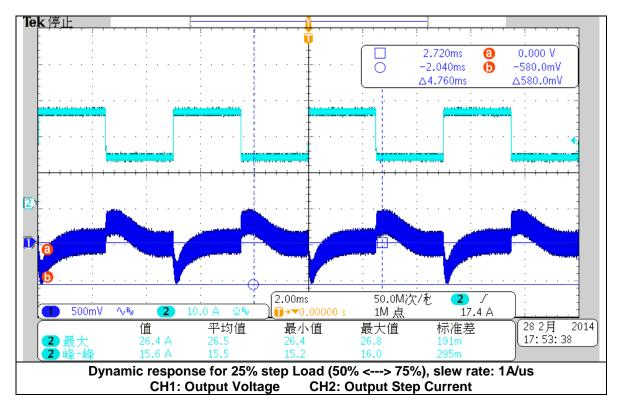
2.3 Input Reflected Current

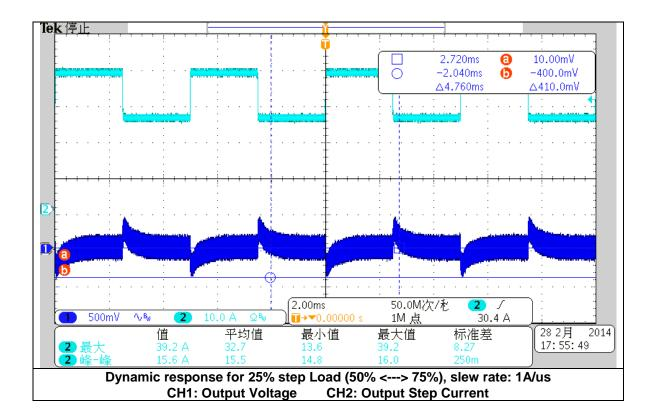





Test point is between the DC Power Supply and the input capacitors.

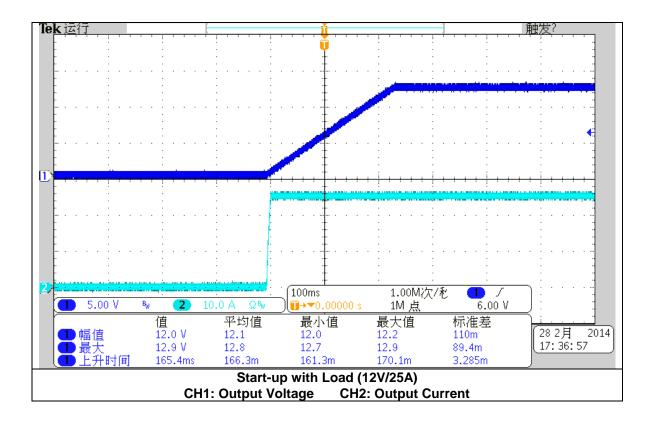
2.4 Dynamic Load

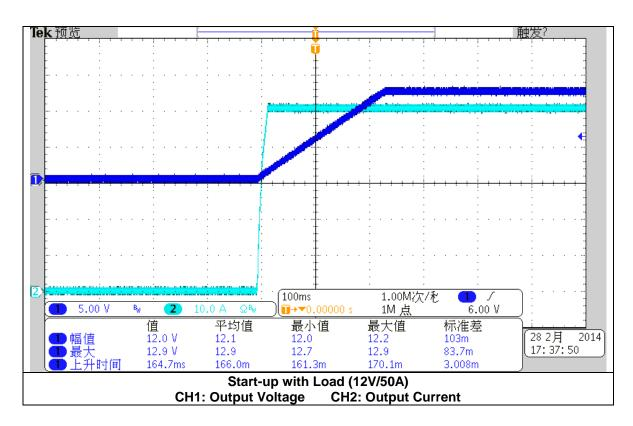




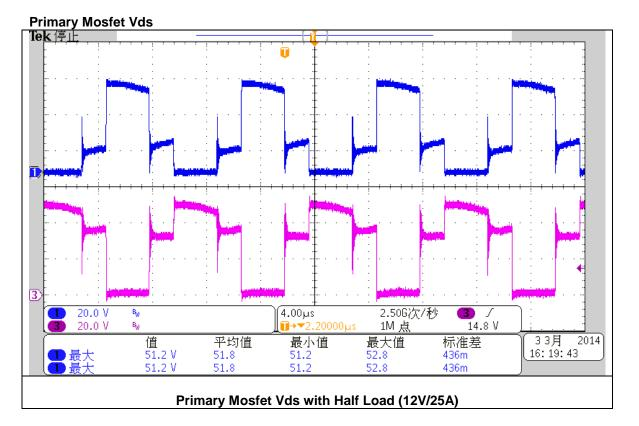
2.5 Start-up Curve

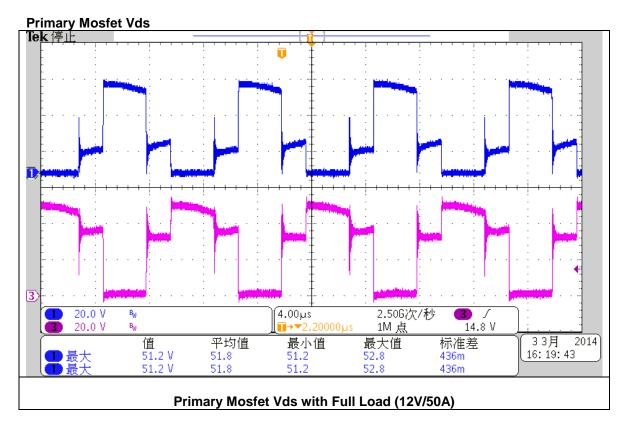


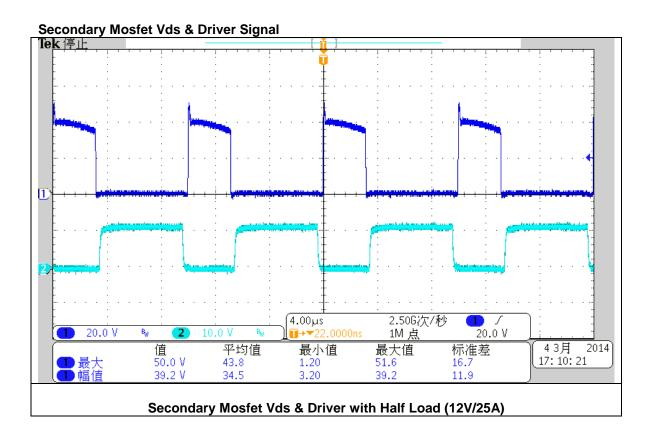




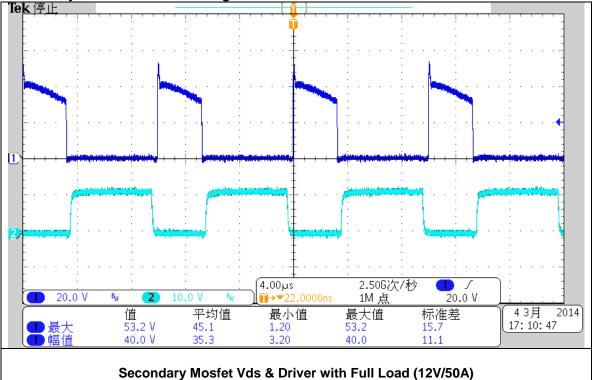
2.6 Key Components Stress (48V Input)



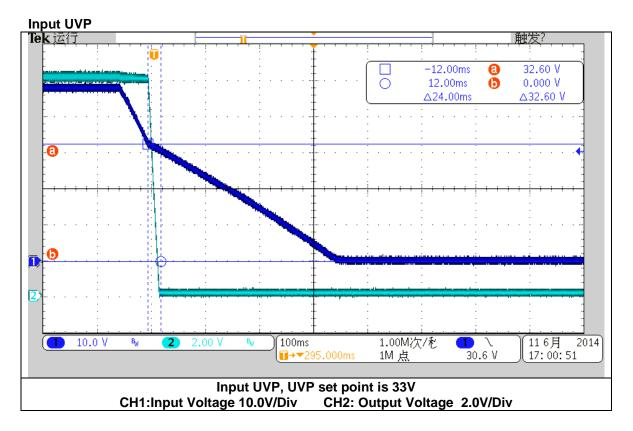


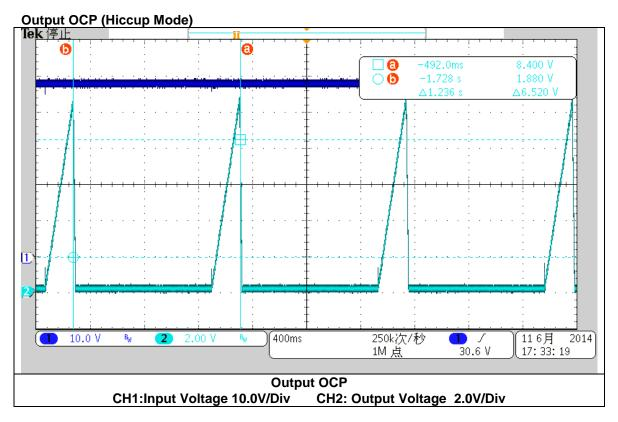


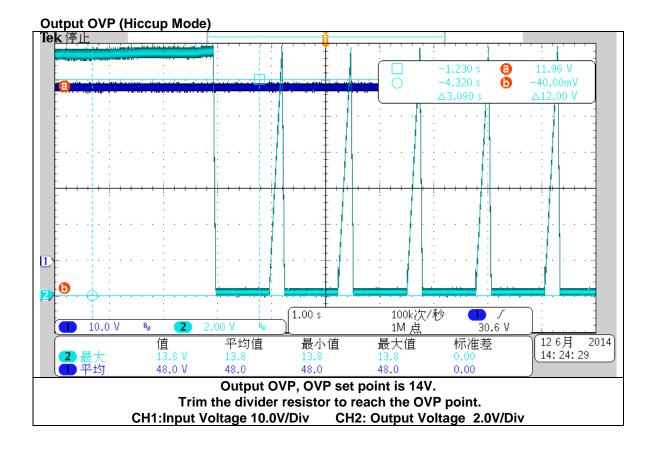





2.7 Protection (48V Input)







2.8 Thermal IR Scan



IMPORTANT NOTICE AND DISCLAIMER

TI PROVIDES TECHNICAL AND RELIABILITY DATA (INCLUDING DATASHEETS), DESIGN RESOURCES (INCLUDING REFERENCE DESIGNS), APPLICATION OR OTHER DESIGN ADVICE, WEB TOOLS, SAFETY INFORMATION, AND OTHER RESOURCES "AS IS" AND WITH ALL FAULTS, AND DISCLAIMS ALL WARRANTIES, EXPRESS AND IMPLIED, INCLUDING WITHOUT LIMITATION ANY IMPLIED WARRANTIES OF MERCHANTABILITY, FITNESS FOR A PARTICULAR PURPOSE OR NON-INFRINGEMENT OF THIRD PARTY INTELLECTUAL PROPERTY RIGHTS.

These resources are intended for skilled developers designing with TI products. You are solely responsible for (1) selecting the appropriate TI products for your application, (2) designing, validating and testing your application, and (3) ensuring your application meets applicable standards, and any other safety, security, or other requirements. These resources are subject to change without notice. TI grants you permission to use these resources only for development of an application that uses the TI products described in the resource. Other reproduction and display of these resources is prohibited. No license is granted to any other TI intellectual property right or to any third party intellectual property right. TI disclaims responsibility for, and you will fully indemnify TI and its representatives against, any claims, damages, costs, losses, and liabilities arising out of your use of these resources.

TI's products are provided subject to TI's Terms of Sale (https://www.ti.com/legal/termsofsale.html) or other applicable terms available either on ti.com or provided in conjunction with such TI products. TI's provision of these resources does not expand or otherwise alter TI's applicable warranties or warranty disclaimers for TI products.

Mailing Address: Texas Instruments, Post Office Box 655303, Dallas, Texas 75265 Copyright © 2021, Texas Instruments Incorporated