Gate Driver for Enhancement Mode GaN Power FETs

100V Half-Bridge Driver Enables Greater Efficiency, Power Density, and Simplicity



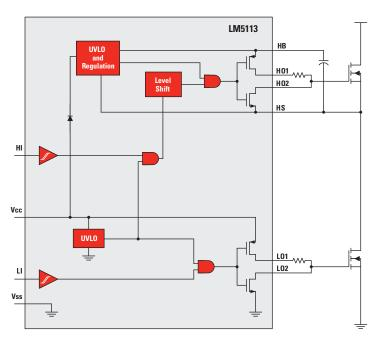
Product Bulletin

Gallium Nitride Power FETs Deliver New Levels of Power Density

Enhancement mode Gallium Nitride (GaN) power FETs can provide significant power density benefits over silicon MOSFETs in power converters. They have a much lower figure of merit (FOM) due to lower Rdson and lower Qg. With greater efficiencies, faster switching frequencies, and an ultra-small package footprint, GaN FETs enable higher density power converters. However, realizing these benefits does present a new set of challenges. Large source-drain voltages and the stringent gate-source voltage drive requirements of GaN power FETs pose new challenges related to limiting the high-side FET drive level to less than 6V, as well as preventing high dV/dt transients from causing erratic switching behavior.

LM5113 Brings Simplicity to GaN

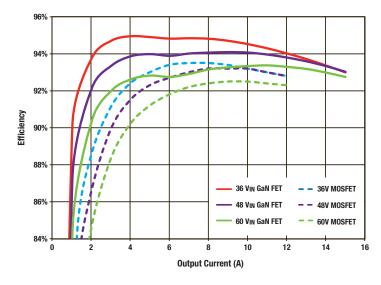
Texas Instruments (TI) solves the challenges of driving GaN power FETs with LM5113 the industry's first 100V integrated half-bridge driver for GaN power FETs. Compared to discrete implementations, the LM5113 provides significant PCB area savings to achieve industry-best power density and efficiency while simplifying the task of driving GaN FETs reliably.




Key Features

- Independent high and low TTL logic inputs
- 1.2A / 5A peak source/sink current
- High-side floating bias voltage rail operates up to 100V
- Internal bootstrap supply voltage clamping
- Split outputs for adjustable turn-on/ turn-off strength
- $\bullet~0.5\Omega$ / 2 Ω pull-down/pull-up resistance
- Fast propagation times—30 ns typical

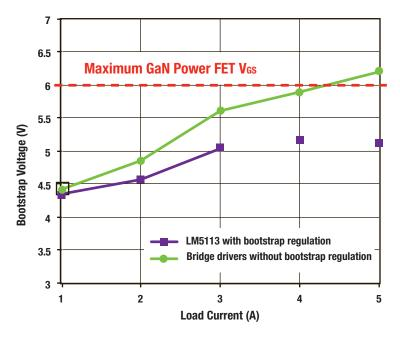
The LM5113 uses proprietary technology to regulate the high-side gate voltage at approximately 5.25V to optimally drive GaN power FETs without exceeding the maximum gate-source voltage rating of 6V. The bridge driver also features independent sink and source outputs for flexibility in the turn-on strength with respect to the turn-off strength. The LM5113 has a low impedance pull down path of 0.5 Ω to prevent undesired dV/dt turn-on and provides a fast turn-off path of the low threshold voltage GaN power FET.






1/8 power brick featuring the EPC2001 eGaN FET and LM5113 GaN FET driver.

GaN FET efficiency vs traditional MOSFET. Input 36 to 75V; regulated output 12V; switching frequency at 333 KHz GaN FET, 250 KHz MOSFET.





Discrete driver solution and integrated LM5113 driver. The LM5113 delivers tremendous efficiency and PCB area savings compared to discrete implementations.

LM5113 bootstrap voltage regulation, synchronous buck converter evaluation board. input 48V; output 10V; switching frequency at 800 KHz.

Visit www.ti.com/Im5113 for more information.

Important Notice: The products and services of Texas Instruments Incorporated and its subsidiaries described herein are sold subject to TI's standard terms and conditions of sale. Customers are advised to obtain the most current and complete information about TI products and services before placing orders. TI assumes no liability for applications assistance, customer's applications or product designs, software performance, or infringement of patents. The publication of information regarding any other company's products or services does not constitute TI's approval, warranty or endorsement thereof.

IMPORTANT NOTICE

Texas Instruments Incorporated and its subsidiaries (TI) reserve the right to make corrections, modifications, enhancements, improvements, and other changes to its products and services at any time and to discontinue any product or service without notice. Customers should obtain the latest relevant information before placing orders and should verify that such information is current and complete. All products are sold subject to TI's terms and conditions of sale supplied at the time of order acknowledgment.

TI warrants performance of its hardware products to the specifications applicable at the time of sale in accordance with TI's standard warranty. Testing and other quality control techniques are used to the extent TI deems necessary to support this warranty. Except where mandated by government requirements, testing of all parameters of each product is not necessarily performed.

TI assumes no liability for applications assistance or customer product design. Customers are responsible for their products and applications using TI components. To minimize the risks associated with customer products and applications, customers should provide adequate design and operating safeguards.

TI does not warrant or represent that any license, either express or implied, is granted under any TI patent right, copyright, mask work right, or other TI intellectual property right relating to any combination, machine, or process in which TI products or services are used. Information published by TI regarding third-party products or services does not constitute a license from TI to use such products or services or a warranty or endorsement thereof. Use of such information may require a license from a third party under the patents or other intellectual property of the third party, or a license from TI under the patents or other intellectual property of TI.

Reproduction of TI information in TI data books or data sheets is permissible only if reproduction is without alteration and is accompanied by all associated warranties, conditions, limitations, and notices. Reproduction of this information with alteration is an unfair and deceptive business practice. TI is not responsible or liable for such altered documentation. Information of third parties may be subject to additional restrictions.

Resale of TI products or services with statements different from or beyond the parameters stated by TI for that product or service voids all express and any implied warranties for the associated TI product or service and is an unfair and deceptive business practice. TI is not responsible or liable for any such statements.

TI products are not authorized for use in safety-critical applications (such as life support) where a failure of the TI product would reasonably be expected to cause severe personal injury or death, unless officers of the parties have executed an agreement specifically governing such use. Buyers represent that they have all necessary expertise in the safety and regulatory ramifications of their applications, and acknowledge and agree that they are solely responsible for all legal, regulatory and safety-related requirements concerning their products and any use of TI products in such safety-critical applications, notwithstanding any applications-related information or support that may be provided by TI. Further, Buyers must fully indemnify TI and its representatives against any damages arising out of the use of TI products in such safety-critical applications.

TI products are neither designed nor intended for use in military/aerospace applications or environments unless the TI products are specifically designated by TI as military-grade or "enhanced plastic." Only products designated by TI as military-grade meet military specifications. Buyers acknowledge and agree that any such use of TI products which TI has not designated as military-grade is solely at the Buyer's risk, and that they are solely responsible for compliance with all legal and regulatory requirements in connection with such use.

TI products are neither designed nor intended for use in automotive applications or environments unless the specific TI products are designated by TI as compliant with ISO/TS 16949 requirements. Buyers acknowledge and agree that, if they use any non-designated products in automotive applications, TI will not be responsible for any failure to meet such requirements.

Following are URLs where you can obtain information on other Texas Instruments products and application solutions:

Products		Applications	
Audio	www.ti.com/audio	Automotive and Transportation	www.ti.com/automotive
Amplifiers	amplifier.ti.com	Communications and Telecom	www.ti.com/communications
Data Converters	dataconverter.ti.com	Computers and Peripherals	www.ti.com/computers
DLP® Products	www.dlp.com	Consumer Electronics	www.ti.com/consumer-apps
DSP	dsp.ti.com	Energy and Lighting	www.ti.com/energy
Clocks and Timers	www.ti.com/clocks	Industrial	www.ti.com/industrial
Interface	interface.ti.com	Medical	www.ti.com/medical
Logic	logic.ti.com	Security	www.ti.com/security
Power Mgmt	power.ti.com	Space, Avionics and Defense	www.ti.com/space-avionics-defense
Microcontrollers	microcontroller.ti.com	Video and Imaging	www.ti.com/video
RFID	www.ti-rfid.com		
OMAP Mobile Processors	www.ti.com/omap		
Wireless Connectivity	www.ti.com/wirelessconnectivity		
	TI 505 0		

TI E2E Community Home Page

e2e.ti.com

Mailing Address: Texas Instruments, Post Office Box 655303, Dallas, Texas 75265 Copyright © 2012, Texas Instruments Incorporated