
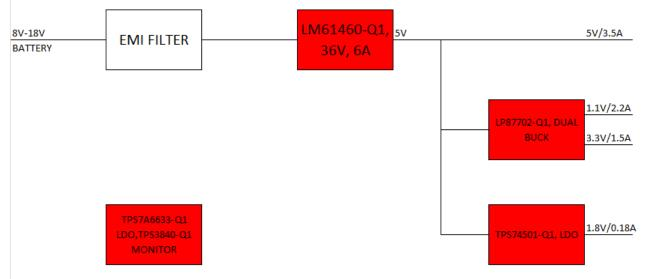
# Test Report: PMP22334 High Efficiency, Low-Noise 5-V/3.3-V/1.8-V/1.1-V Automotive Display Reference Design

# TEXAS INSTRUMENTS

### Description

This reference design is for an automotive display application with a customized form factor. The design demonstrates the excellent thermal performance of LM61460-Q1 with its HotRod(TM) QFN package as well as the low EMI aided by its spread spectrum feature. It generates four 5-V/3.3-V/1.1-V/1.8-V rails. It is designed for high efficiency and low noise applications where thermal performance and EMI performance are needed.







An IMPORTANT NOTICE at the end of this TI reference design addresses authorized use, intellectual property matters and other important disclaimers and information.



# **1** Test Prerequisites

# 1.1 Voltage and Current Requirements

Table 1.	Voltage and Current Requirements
----------	----------------------------------

PARAMETER	SPECIFICATIONS
Input voltage, Vin	9V~16V
Output Voltage, Vo	5V/3.5A, 1.1V/2.2A, 3.3V/1.5A, 1.8V/0.18A

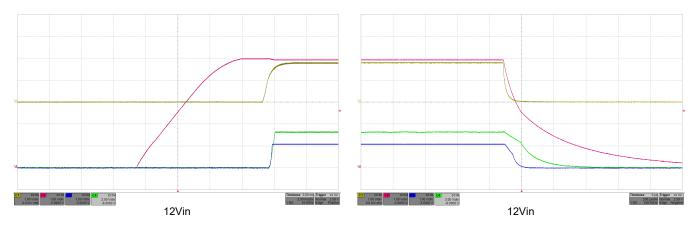
## 1.2 Required Equipment

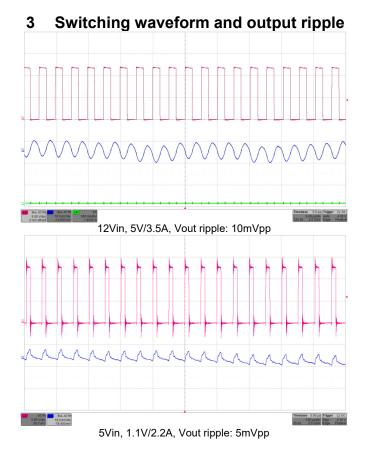
- Power Supply, 0~20V, 0~3A
- Load1: 5V/3.5A
- Load2: 1.1V/2.2A
- Load3: 3.3V/1.5A
- Load4: 1.8V/0.18A



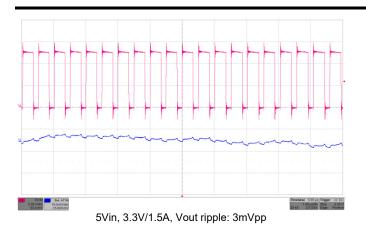
# 2 Startup and shutdown

Trace1: 1.8Vout, Yellow, 1V/div Trace2: 5.0Vout, Pink, 1V/div Trace3: 1.1Vout, Blue, 1V/div Trace4: 3.3Vout, Green, 2V/div



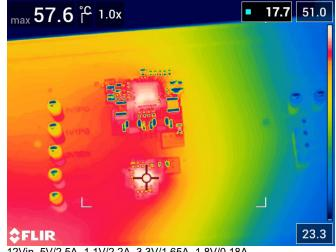








12Vin, 5V/2.5A, 1.1V/2.2A, 3.3V/1.65A, 1.8V/0.18A, Tmax(U1)=72.4C, Room Temp, Natural Convection




12Vin, 5V/2.5A, 1.1V/2.2A, 3.3V/1.65A, 1.8V/0.18A, Tmax(U2)=52.2C, Tmax(U3)=57.6C Room Temp, Natural Convection

U1 temperature rise is 47.4C at full load, excellent thermal performance for the HotRod package.

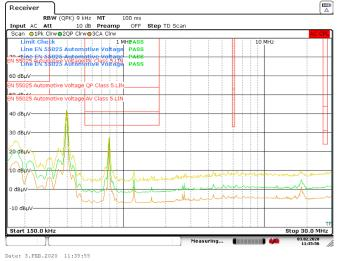
## 5 EMI

The system was first tested for U1--LM61460 only. U2 was not installed. It passed CISPR-25 Class 5 conducted emission specifications.

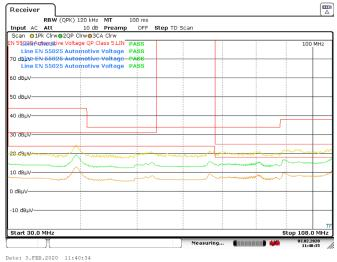




#### EMI setup with 2-ohm on board resistive load



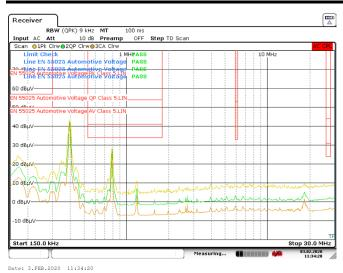


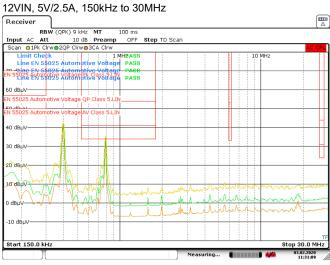


<sup>9</sup>VIN, 5V/2.5A, 30MHz to 108MHz

#### TEXAS INSTRUMENTS

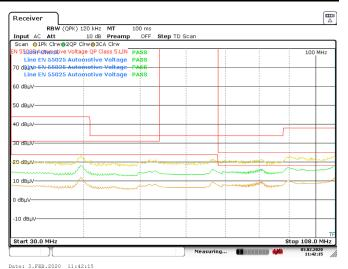
www.ti.com





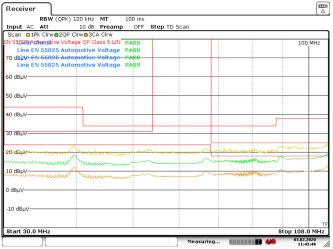


16VIN, 5V/2.5A, 150kHz to 30MHz



#### 12VIN, 5V/2.5A, 30MHz to 108MHz

Receiver

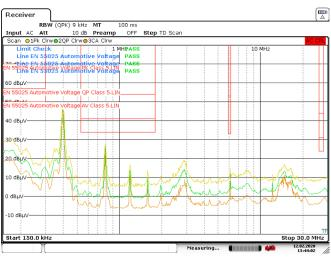


Date: 3.FEB.2020 11:43:49

16VIN, 5V/2.5A, 30MHz to 108MHz

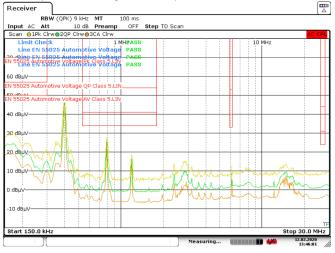


The system was further tested for EMI with all output fully loaded, 5V with 2-ohm, 1.1V with 0.5-ohm, 3.3V with 2-ohm and 1.8V with 10-ohm. It passed CISPR-25 Class 5 conducted emission specifications.



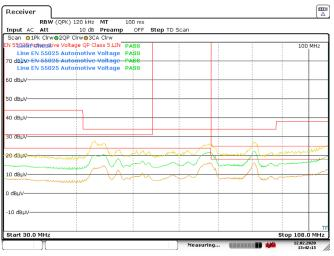
Date: 12.FEB.2020 13:44:02

13VIN, 5V/2.5A, 1.1V/2.2A, 3.3V/1.65A, 1.8V/0.18A, 150kHz to 30MHz (measured at high side LISN)



Date: 12.FEB.2020 13:46:02

13VIN, 5V/2.5A, 1.1V/2.2A, 3.3V/1.65A, 1.8V/0.18A, 150kHz to 30MHz (measured at low side LISN)



Date: 12.FEB.2020 13:42:14

# 13VIN, 5V/2.5A, 1.1V/2.2A, 3.3V/1.65A, 1.8V/0.18A, 30MHz to 108MHz (measured at high side LISN)



13VIN, 5V/2.5A, 1.1V/2.2A, 3.3V/1.65A, 1.8V/0.18A, 30MHz to 108MHz (measured at low side LISN)

## IMPORTANT NOTICE AND DISCLAIMER

TI PROVIDES TECHNICAL AND RELIABILITY DATA (INCLUDING DATASHEETS), DESIGN RESOURCES (INCLUDING REFERENCE DESIGNS), APPLICATION OR OTHER DESIGN ADVICE, WEB TOOLS, SAFETY INFORMATION, AND OTHER RESOURCES "AS IS" AND WITH ALL FAULTS, AND DISCLAIMS ALL WARRANTIES, EXPRESS AND IMPLIED, INCLUDING WITHOUT LIMITATION ANY IMPLIED WARRANTIES OF MERCHANTABILITY, FITNESS FOR A PARTICULAR PURPOSE OR NON-INFRINGEMENT OF THIRD PARTY INTELLECTUAL PROPERTY RIGHTS.

These resources are intended for skilled developers designing with TI products. You are solely responsible for (1) selecting the appropriate TI products for your application, (2) designing, validating and testing your application, and (3) ensuring your application meets applicable standards, and any other safety, security, or other requirements. These resources are subject to change without notice. TI grants you permission to use these resources only for development of an application that uses the TI products described in the resource. Other reproduction and display of these resources is prohibited. No license is granted to any other TI intellectual property right or to any third party intellectual property right. TI disclaims responsibility for, and you will fully indemnify TI and its representatives against, any claims, damages, costs, losses, and liabilities arising out of your use of these resources.

TI's products are provided subject to TI's Terms of Sale (https://www.ti.com/legal/termsofsale.html) or other applicable terms available either on ti.com or provided in conjunction with such TI products. TI's provision of these resources does not expand or otherwise alter TI's applicable warranties or warranty disclaimers for TI products.

Mailing Address: Texas Instruments, Post Office Box 655303, Dallas, Texas 75265 Copyright © 2021, Texas Instruments Incorporated