

Texas Instruments

PMP4405 Test Procedure

China Power Reference Design


<u>REV A</u>

23/04/2015

1 GENERAL

1.1 PURPOSE

• To provide detailed data for evaluating and verifying the PMP4405, which uses TI new Primary Side Controller UCC28740 for 5V/2A and 26V/0.3A power supply with 40mmx70mmx30mm.The below photo shows this demo board.



REFERENCE DOCUMENTATION

Schematic PMP4405_SCH.PDF Assembly PMP4405_PCB.PDF BOM

1.2 TEST EQUIPMENTS

Power-meter: YOKOGAWA WT210 Multi-meter(current): Fluke 8845A Multi-meter(voltage): Fluke 187 AC Source: Chroma 61530 Electronic load: Chroma 63110A module Testing demoboard

2 INPUT CHARACTERISTICS

2.2.1 Load and Input Voltage Vs Efficiency Data

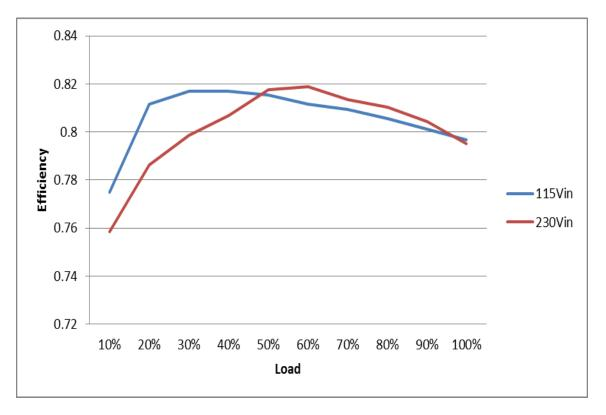
Vin=115Vac

Vin(V)	Pin(W)	Vout(V)	lout(A)	Vout(V)	lout(A)	Efficiency
115		4.99	0		0	
115	2.37	4.99	0.2	27.95	0.03	77.49%
115	4.60	4.99	0.4	28.95	0.06	81.15%
115	6.85	4.99	0.6	28.91	0.09	81.69%
115	9.13	4.99	0.8	28.88	0.12	81.68%
115	11.43	4.99	1.0	28.86	0.15	81.53%
115	13.77	4.99	1.2	28.83	0.18	81.17%
115	16.10	4.99	1.4	28.79	0.21	80.94%
115	18.48	4.99	1.6	28.76	0.24	80.55%
115	20.89	4.99	1.8	28.73	0.27	80.13%
115	23.31	4.99	2.0	28.70	0.30	79.67%

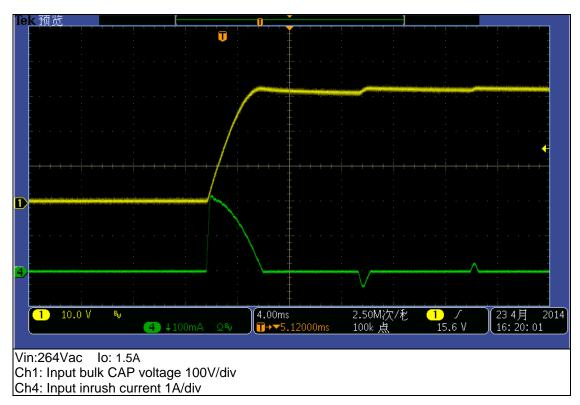
Vin=230Vac

Vin(V)	Pin(W)	Vout(V) 5V	lout(A) 5V	Vout(V) 26V	lout(A) 26V	Efficiency
230		4.99	0	26.00	0	
230	2.37	4.99	0.2	26.75	0.03	75.84%
230	4.67	4.99	0.4	27.83	0.06	78.62%
230	6.92	4.99	0.6	28.14	0.09	79.85%
230	9.15	4.99	0.8	28.23	0.12	80.67%
230	11.36	4.99	1.0	28.65	0.15	81.75%
230	13.65	4.99	1.2	28.87	0.18	81.90%
230	16.06	4.99	1.4	28.95	0.21	81.34%
230	18.45	4.99	1.6	29.03	0.24	81.02%
230	20.82	4.99	1.8	28.74	0.27	80.42%
230	23.47	4.99	2.0	28.95	0.30	79.53%

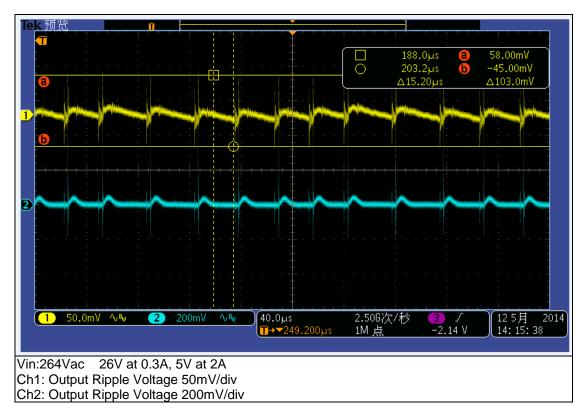
Efficiency VS Load Curve



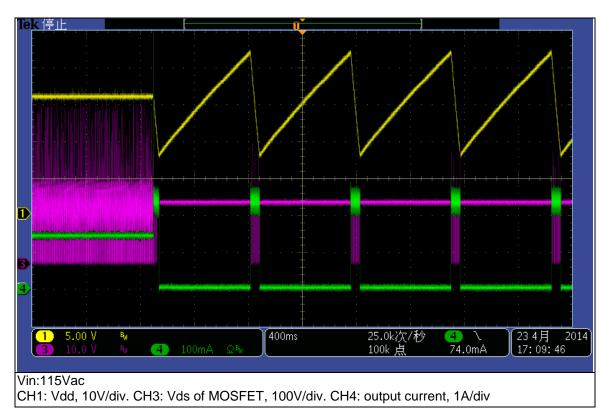
2.2.2 Input Surge Current




2.2.3 Output Voltage Ripple



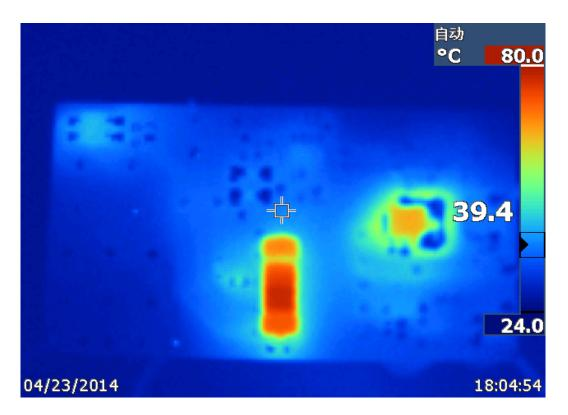
2.2.4 Output Short Circuit Protection




3 THERMAL IMAGE




Component side, 115Vac at Full Load, Ta=25° C



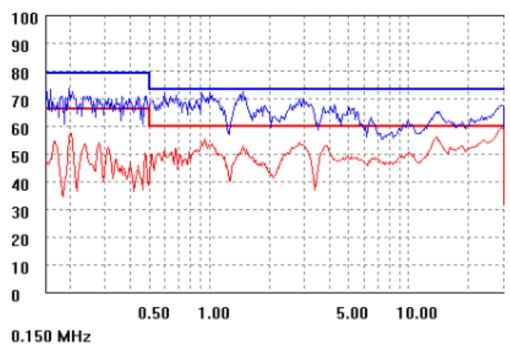
Soldering side, 115Vac at Full Load, Ta=25 $^\circ\,$ C



Component side, 230Vac and 1.5A load, Ta=25 $^\circ\,$ C

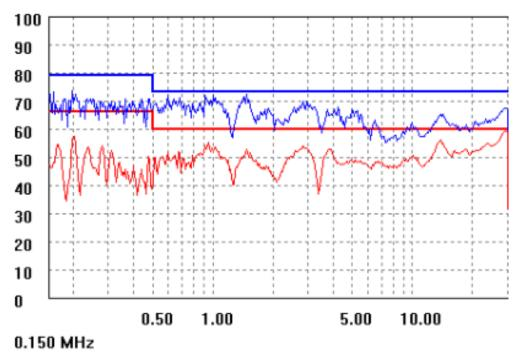


Soldering side, 230Vac, Ta=25 $^{\circ}$ C



4 EMI Test

Test condition: with full load Line



Test condition: with full load Neutral

IMPORTANT NOTICE AND DISCLAIMER

TI PROVIDES TECHNICAL AND RELIABILITY DATA (INCLUDING DATASHEETS), DESIGN RESOURCES (INCLUDING REFERENCE DESIGNS), APPLICATION OR OTHER DESIGN ADVICE, WEB TOOLS, SAFETY INFORMATION, AND OTHER RESOURCES "AS IS" AND WITH ALL FAULTS, AND DISCLAIMS ALL WARRANTIES, EXPRESS AND IMPLIED, INCLUDING WITHOUT LIMITATION ANY IMPLIED WARRANTIES OF MERCHANTABILITY, FITNESS FOR A PARTICULAR PURPOSE OR NON-INFRINGEMENT OF THIRD PARTY INTELLECTUAL PROPERTY RIGHTS.

These resources are intended for skilled developers designing with TI products. You are solely responsible for (1) selecting the appropriate TI products for your application, (2) designing, validating and testing your application, and (3) ensuring your application meets applicable standards, and any other safety, security, or other requirements. These resources are subject to change without notice. TI grants you permission to use these resources only for development of an application that uses the TI products described in the resource. Other reproduction and display of these resources is prohibited. No license is granted to any other TI intellectual property right or to any third party intellectual property right. TI disclaims responsibility for, and you will fully indemnify TI and its representatives against, any claims, damages, costs, losses, and liabilities arising out of your use of these resources.

TI's products are provided subject to TI's Terms of Sale (https://www.ti.com/legal/termsofsale.html) or other applicable terms available either on ti.com or provided in conjunction with such TI products. TI's provision of these resources does not expand or otherwise alter TI's applicable warranties or warranty disclaimers for TI products.

Mailing Address: Texas Instruments, Post Office Box 655303, Dallas, Texas 75265 Copyright © 2021, Texas Instruments Incorporated