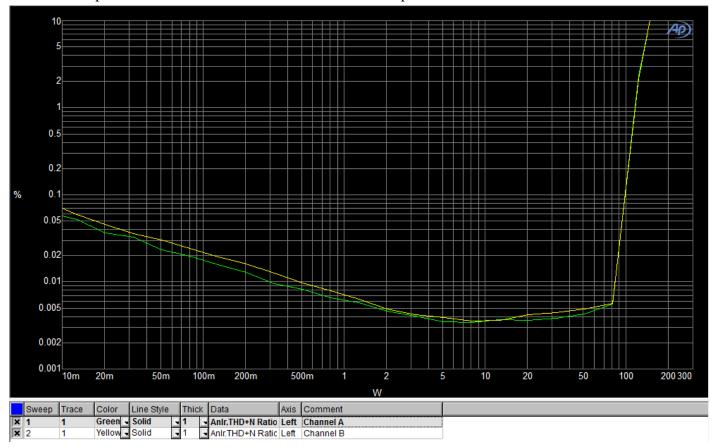


## TIDA-00874 – High Fidelity 175W Class-D Audio Amplifier with Digital Inputs and Processing Reference Design

Test data for this design was taken using the optical digital audio input. A supply voltage of 36V was provided to the board. The TPA3251D2 was setup in 2 channel BTL mode with 40hm loads. The PCM5242 was set to a gain of 0dB with no filters.

The TAS1020B USB interface is used for configuring the PCM5242 in an evaluation setting. With both I2S and I2C from the TAS1020B, digital audio can be evaluated from a host computer as well as register configuration of the PCM5242. In an end system, I2C commands would be written to the PCM5424 by the system processor. A secondary I2C source can be connect to the reference design board via the SCL and SDA test points if needed. USB audio can be used by any device that converts USB audio data into an I2S format.

The audio performance was then measured as show in the plots below.

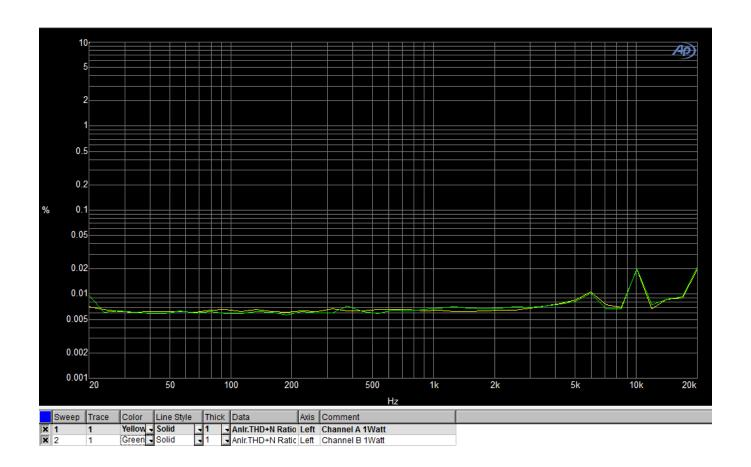


**THD** + N Vs Output Power 4ohms

November 2015 TIDA-00874



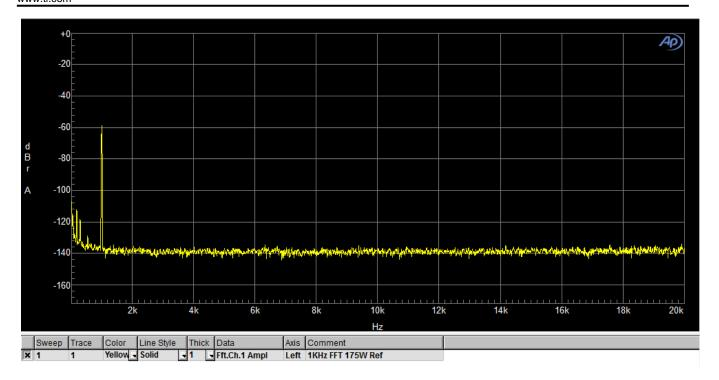
This board achieves 175W into 4ohms at 10% THD + N THD + N <0.004% at 10W



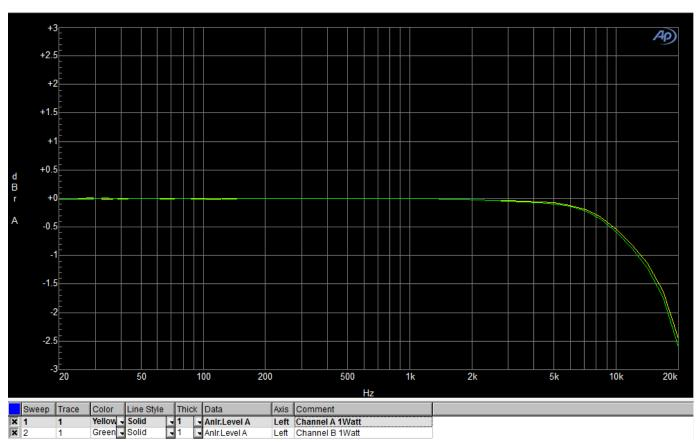
THD + N Vs Frequency @ 1Watt 4ohms

2 TIDA-00874 November 2015





FFT -60dB Reference to 175W (10% THD + N) 4ohms



Frequency Response 1W 40hms (Measurement setup uses 20KHz cutoff)

November 2015 TIDA-00874 3

## IMPORTANT NOTICE AND DISCLAIMER

TI PROVIDES TECHNICAL AND RELIABILITY DATA (INCLUDING DATA SHEETS), DESIGN RESOURCES (INCLUDING REFERENCE DESIGNS), APPLICATION OR OTHER DESIGN ADVICE, WEB TOOLS, SAFETY INFORMATION, AND OTHER RESOURCES "AS IS" AND WITH ALL FAULTS, AND DISCLAIMS ALL WARRANTIES, EXPRESS AND IMPLIED, INCLUDING WITHOUT LIMITATION ANY IMPLIED WARRANTIES OF MERCHANTABILITY, FITNESS FOR A PARTICULAR PURPOSE OR NON-INFRINGEMENT OF THIRD PARTY INTELLECTUAL PROPERTY RIGHTS.

These resources are intended for skilled developers designing with TI products. You are solely responsible for (1) selecting the appropriate TI products for your application, (2) designing, validating and testing your application, and (3) ensuring your application meets applicable standards, and any other safety, security, regulatory or other requirements.

These resources are subject to change without notice. TI grants you permission to use these resources only for development of an application that uses the TI products described in the resource. Other reproduction and display of these resources is prohibited. No license is granted to any other TI intellectual property right or to any third party intellectual property right. TI disclaims responsibility for, and you will fully indemnify TI and its representatives against, any claims, damages, costs, losses, and liabilities arising out of your use of these resources.

TI's products are provided subject to TI's Terms of Sale or other applicable terms available either on ti.com or provided in conjunction with such TI products. TI's provision of these resources does not expand or otherwise alter TI's applicable warranties or warranty disclaimers for TI products.

TI objects to and rejects any additional or different terms you may have proposed.

Mailing Address: Texas Instruments, Post Office Box 655303, Dallas, Texas 75265 Copyright © 2021, Texas Instruments Incorporated