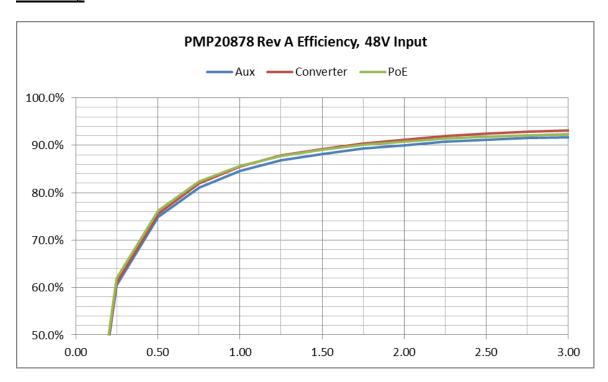
TEST REPORT 05-24-2017

All testing performed with a 48V input, 3A load and 20MHz bandwidth unless otherwise noted.

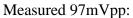
Efficiency

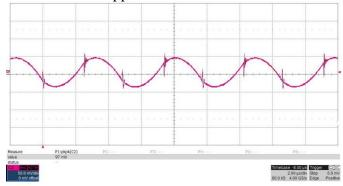


Aux	Aux	Aux	Aux	J3	Conv	Conv	PoE	PoE	PoE
lout	Vout	Vin	lin	Eff	Vin	Eff	Vin	lin	Eff
0.00	24.14	48.00	0.082	0.0%	47.66	0.0%	48.00	0.077	0.0%
0.25	24.14	48.00	0.208	60.4%	47.57	61.0%	48.00	0.203	61.9%
0.50	24.14	48.00	0.336	74.8%	47.53	75.6%	48.00	0.330	76.2%
0.75	24.13	48.00	0.465	81.1%	47.51	81.9%	48.00	0.458	82.3%
1.00	24.13	48.00	0.594	84.6%	47.47	85.6%	48.00	0.587	85.6%
1.25	24.13	48.00	0.724	86.8%	47.44	87.8%	48.00	0.716	87.8%
1.50	24.12	48.00	0.855	88.2%	47.42	89.2%	48.00	0.846	89.1%
1.75	24.12	48.00	0.985	89.3%	47.40	90.4%	48.00	0.976	90.1%
2.00	24.11	48.00	1.116	90.0%	47.37	91.2%	48.00	1.106	90.8%
2.25	24.11	48.00	1.246	90.7%	47.36	91.9%	48.00	1.237	91.4%
2.50	24.11	48.00	1.377	91.2%	47.33	92.5%	48.00	1.368	91.8%
2.75	24.10	48.00	1.509	91.5%	47.32	92.8%	48.00	1.499	92.1%
3.00	24.10	48.00	1.642	91.7%	47.31	93.1%	48.00	1.632	92.3%

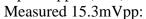
Ripple and Noise

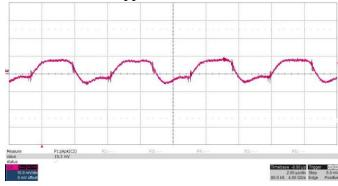
Output Ripple (J13), 50mV/div, 2usec/div





Input Ripple (C68), 10mV/div, 2usec/div

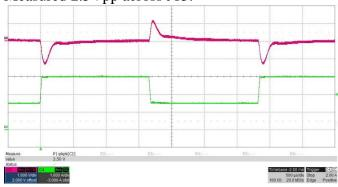




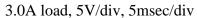
Dynamic Loading

Output response to load step 1.5A to 3.0A load step 1V/div, 1A/div, 500usec/div Slew Rate = 300mA/usec

Measured 2.5Vpp across J13:

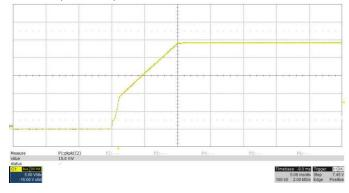


Turn On Response



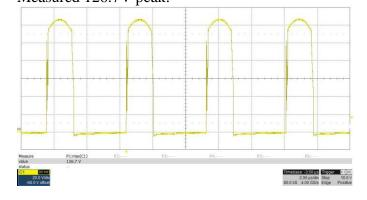


0A load, 5V/div, 5msec/div

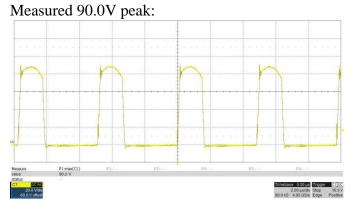


Waveforms

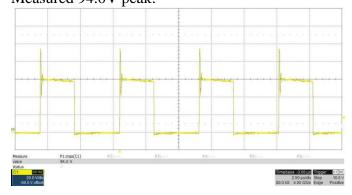
Drain to source, Q16, 38V input, 3.0A load 20V/div, 2usec/div, 750MHz bandwidth Measured 126.7V peak:



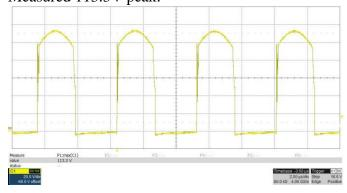
Drain to source, Q13, 38V input, 3.0A load 20V/div, 2usec/div, 750MHz bandwidth



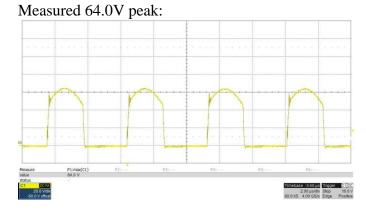
Drain to source, Q15, 57V input, 3.0A load 20V/div, 2usec/div, 750MHz bandwidth Measured 94.0V peak:



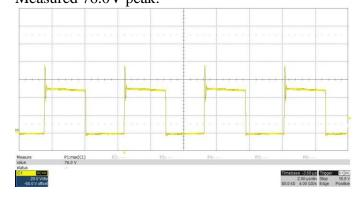
Drain to source, Q16, 48V input, 3.0A load 20V/div, 2usec/div, 750MHz bandwidth Measured 113.3V peak:



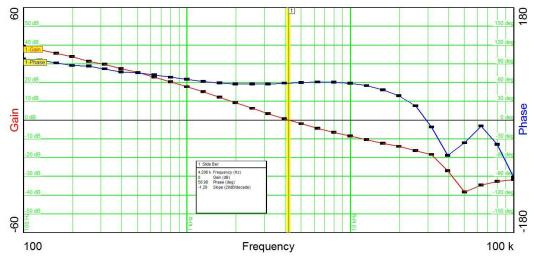
Drain to source, Q13, 48V input, 3.0A load 20V/div, 2usec/div, 750MHz bandwidth



Drain to source, Q15, 48V input, 3.0A load 20V/div, 2usec/div, 750MHz bandwidth Measured 76.0V peak:

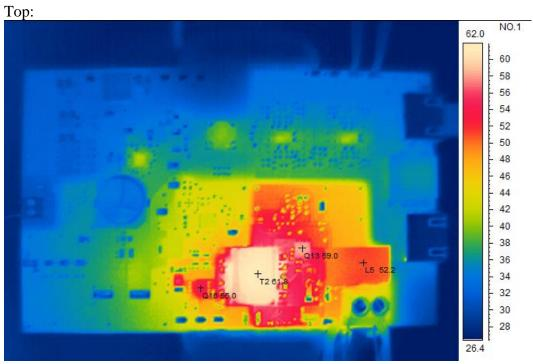


Loop Stability

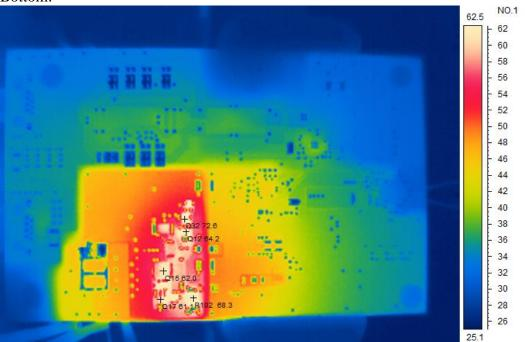


Bandwidth= 4.2 kHz Phase Margin=59 degrees Gain Margin=18dB

Thermal Plot









Photo

Top:



Bottom:



IMPORTANT NOTICE AND DISCLAIMER

TI PROVIDES TECHNICAL AND RELIABILITY DATA (INCLUDING DATASHEETS), DESIGN RESOURCES (INCLUDING REFERENCE DESIGNS), APPLICATION OR OTHER DESIGN ADVICE, WEB TOOLS, SAFETY INFORMATION, AND OTHER RESOURCES "AS IS" AND WITH ALL FAULTS, AND DISCLAIMS ALL WARRANTIES, EXPRESS AND IMPLIED, INCLUDING WITHOUT LIMITATION ANY IMPLIED WARRANTIES OF MERCHANTABILITY, FITNESS FOR A PARTICULAR PURPOSE OR NON-INFRINGEMENT OF THIRD PARTY INTELLECTUAL PROPERTY RIGHTS.

These resources are intended for skilled developers designing with TI products. You are solely responsible for (1) selecting the appropriate TI products for your application, (2) designing, validating and testing your application, and (3) ensuring your application meets applicable standards, and any other safety, security, or other requirements. These resources are subject to change without notice. TI grants you permission to use these resources only for development of an application that uses the TI products described in the resource. Other reproduction and display of these resources is prohibited. No license is granted to any other TI intellectual property right or to any third party intellectual property right. TI disclaims responsibility for, and you will fully indemnify TI and its representatives against, any claims, damages, costs, losses, and liabilities arising out of your use of these resources.

TI's products are provided subject to TI's Terms of Sale (https://www.ti.com/legal/termsofsale.html) or other applicable terms available either on ti.com or provided in conjunction with such TI products. TI's provision of these resources does not expand or otherwise alter TI's applicable warranties or warranty disclaimers for TI products.

Mailing Address: Texas Instruments, Post Office Box 655303, Dallas, Texas 75265 Copyright © 2021, Texas Instruments Incorporated